

CIBSE Benchmarking Project

Dynamic and Interactive Online Benchmarking Tool

Dr Sung-Min Hong

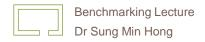
UCL IEDE

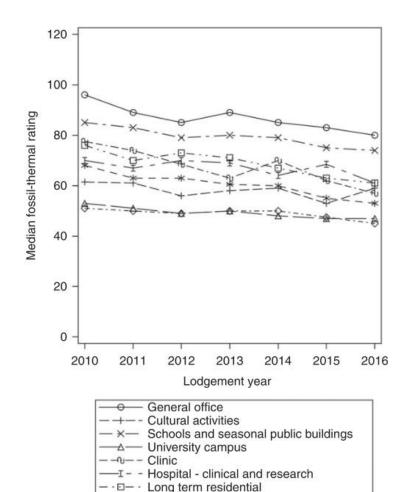




Introduction

- Lecturer at UCL Institute for Environmental Design & Engineering (IEDE)
- Building scientist / MSc EDE / PhD in energy benchmarking
- Course director of MSc Environmental Design and Engineering
- Data-driven approach to understanding energy performance of buildings
- Key collaborations with DfE, MoJ and SFT





*- - General accommodation
 ◇- - - Emergency services



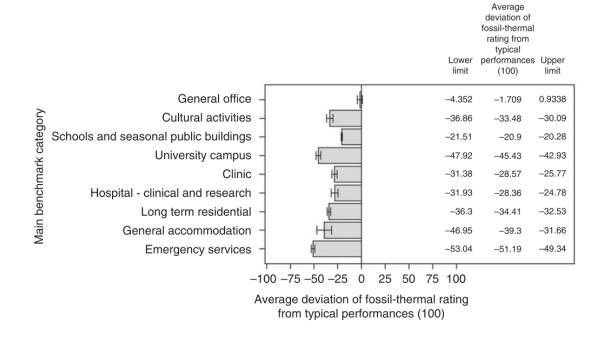
A need for providing better benchmarks

 Most existing energy benchmarks based PROBE study from 1990s





- Most existing energy benchmarks based PROBE study from 1990s
- Existing energy benchmarks often out-ofdate





A need for providing better benchmarks


- Most existing energy benchmarks based PROBE study from 1990s
- Existing energy benchmarks often out-ofdate
- Absolute figures without much contextualisation

Table 20.1 Fossil and electric building benchmarks — continued

Building type	,	Energy consumption beat $/(kW \cdot h \cdot m^{-2})$ per year	
	Good practice		
	Fossil fuels	Electricity	
Entertainment: (continued)			
— social clubs	140	60	
bingo clubs	440	190	
Education (further and higher) ^{(3)[c]} :			
 catering, bar/restaurant 	182	137	
catering, fast food	438	200	
lecture room, arts	100	67	
 lecture room, science 	110	113	
 library, air conditioned 	173	292	
 library, naturally ventilated 	115	46	
 residential, halls of residence 	240	85	
 residential, self catering/flats 	200	45	
 science laboratory 	110	155	
Education (schools) ⁽⁴⁾ :			
— primary	113	22	
secondary	108	25	
secondary (with swimming pool)	142	29	
Hospitals ⁽⁵⁾ :			
 teaching and specialist 	339	86	
 acute and maternity 	422	74	
— cottage	443	55	

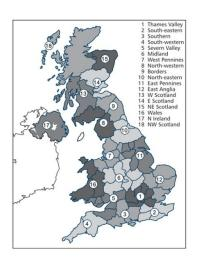


- Most existing energy benchmarks based PROBE study from 1990s
- Existing energy benchmarks often out-ofdate
- Absolute figures without much contextualisation





- Most existing energy benchmarks based PROBE study from 1990s
- Existing energy benchmarks often out-ofdate
- Absolute figures without much contextualisation



Weather adjustment



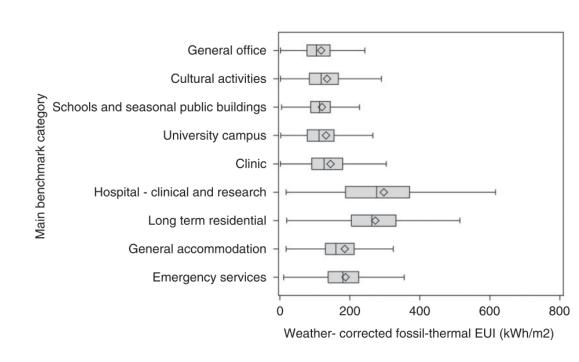
Extended occupancy



Separable energy uses



- Most existing energy benchmarks based PROBE study from 1990s
- Existing energy benchmarks often out-ofdate
- Absolute figures without much contextualisation
- Limitations in data on commercial buildings

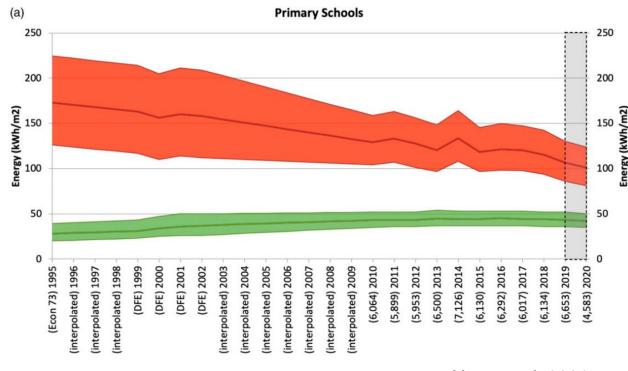




Opportunities and challenges

Review and Establish Existing and New Energy Benchmarks

- Continued changes in energy use
- Existing and new energy benchmarks



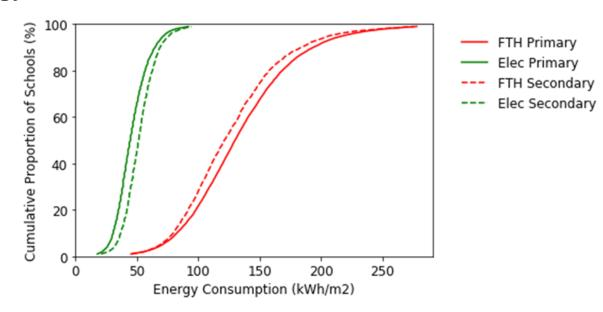
Hong et al. 2021



Opportunities and challenges

Review and Establish Energy Benchmarks

- Continued changes in energy use
- Existing and new energy benchmarks
- Classifications of activities
- Dynamic approach to benchmarking





Opportunities and challenges

Improve the Relevance of Benchmarking

- Rich data available (e.g. Display Energy Certificate)
- Potential for contextualised benchmarks (e.g. Air-conditioned buildings)



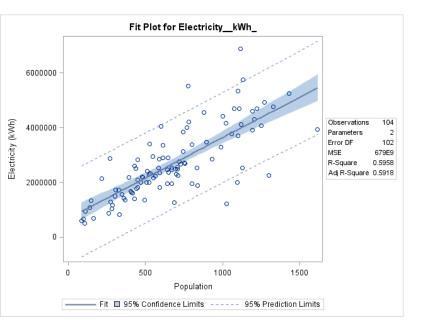
Activity type + Weather + Occupancy +?

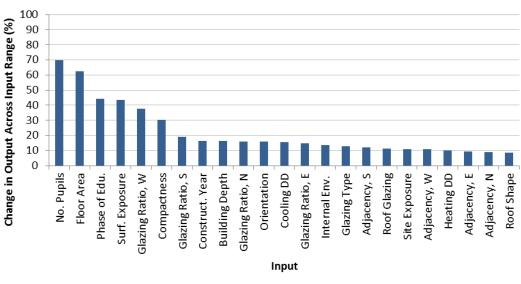


Opportunities and challenges

Improve the Relevance of Benchmarking

- Rich data available (e.g. Display Energy Certificate)
- Potential for contextualised benchmarks (e.g. Air-conditioned buildings)
- Explore and adopt advanced methods to utilise large datasets



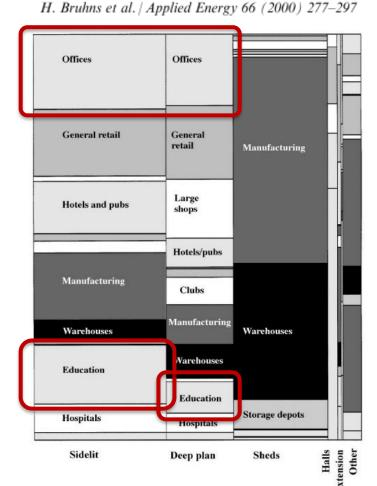


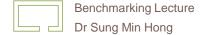


Opportunities and challenges

Challenges

- Efforts concentrated on a small number of activity types
- Access to the private sector
- Explore innovative methods for gathering data



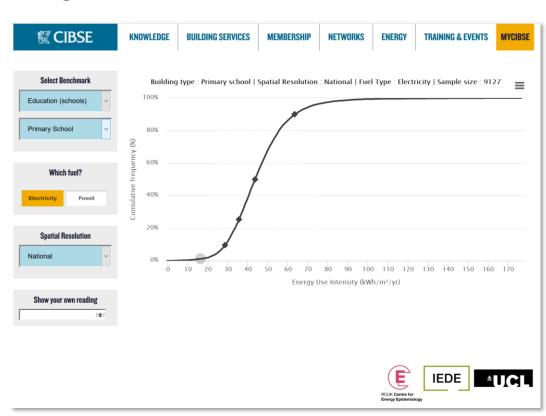


Floor area by activity and built form



The CIBSE Benchmarking Tool

- Digitisation of benchmarks
- Easy access to a broader range of stakeholders
- Platform for exploring advanced and innovative techniques
- Relevant and reliable energy benchmarks
- A venue for providing insights based on data from across public and private sectors

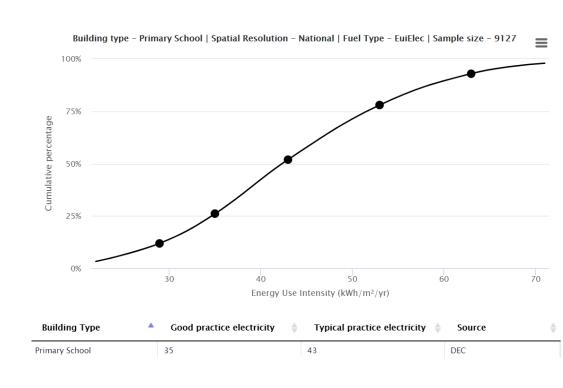


https://www.cibse.org/knowledge/energy-benchmarking-tool-beta-version



Using data to improve building operation

- Access to the latest patterns of energy use
- Use distribution curve for wider application of empirical data
- Setting targets made easier
- Get contextualised energy benchmarks without expert knowledge





Using data to improve building operation

An on-going and multi-phased project

Phase 1

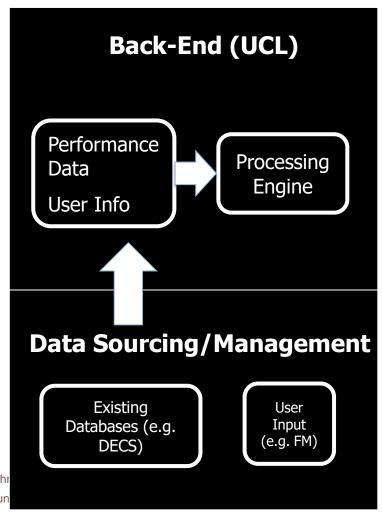
- 1.1 Establishing the framework
- 1.2 Processing engine & database
- Developing the tool

Phase 2

- 2.1 User engagement
- 2.2 Data crowd-sourcing / Gamification



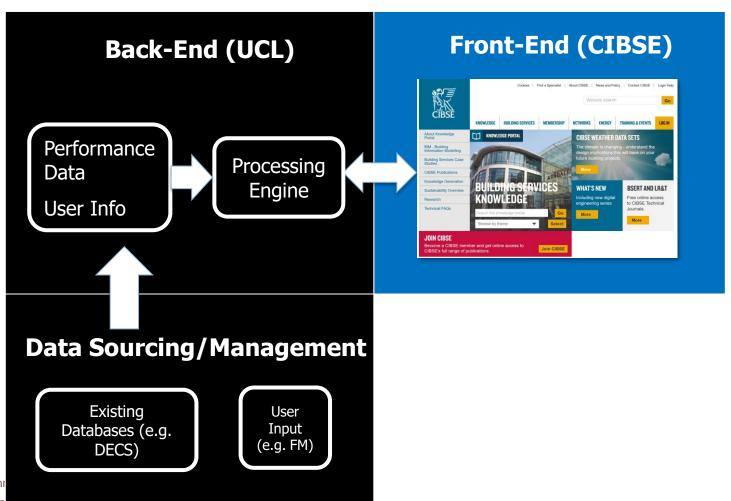
Establishing the framework – Phase 1







Establishing the framework







Improving relevance of comparisons

Built form

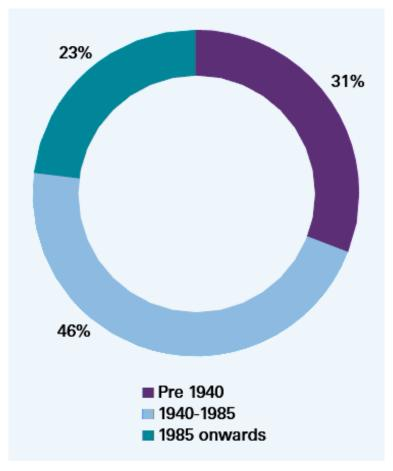
Compact, exposed, tall, deep etc.

Age

 Newly built buildings only account for small proportion of the stock

Building services

Boiler efficiency, lighting density etc.

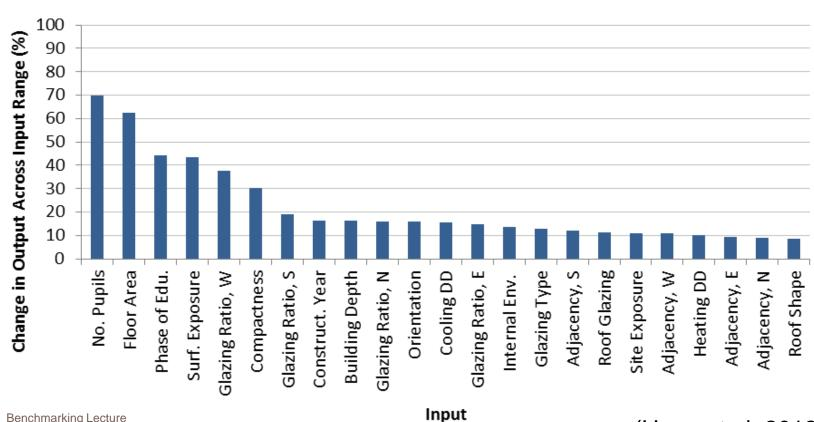


(Carbon Trust 2009)



Moving benchmarking forward Improving relevance of comparisons

Machine Learning + Dynamic Simulation Modelling





Moving benchmarking forward Improving relevance of comparisons

Better classification



Improved contextualisation

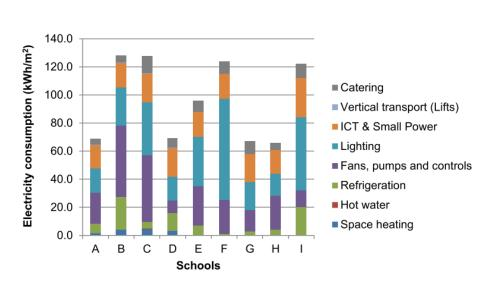




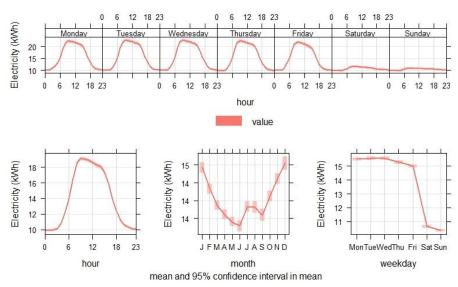


Moving benchmarking forward Improving relevance of comparisons

End-use benchmarks



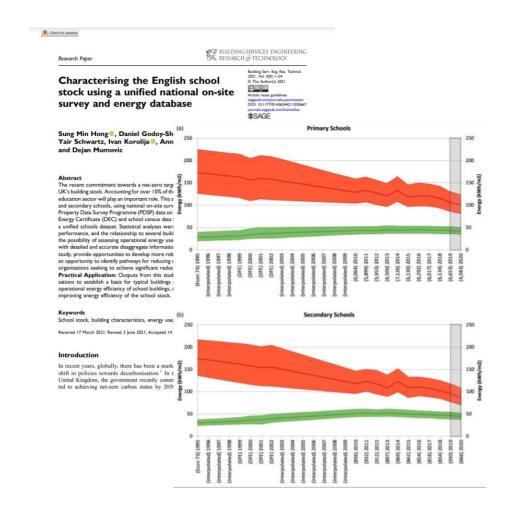
Sub-hourly benchmarks





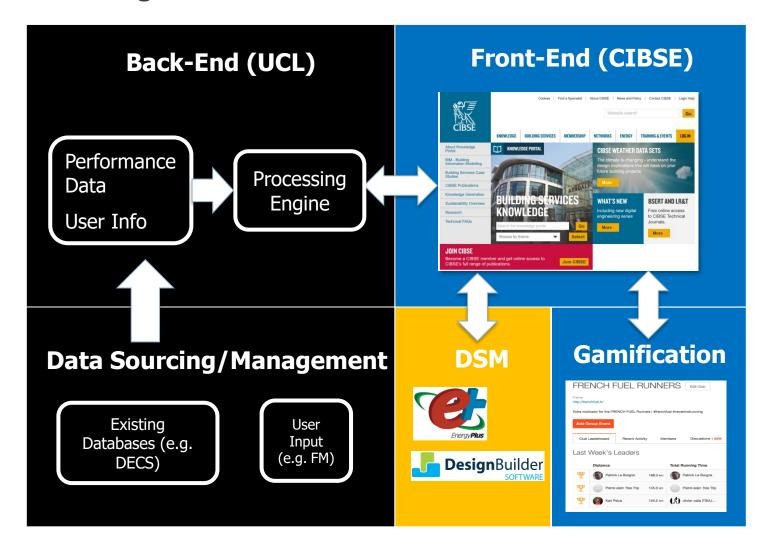
Moving benchmarking forward Improving reliability of comparisons

- Publish benchmarks based on research by UCL
- Raw data aggregated and analysed and kept securely
- Examples:
 - Department for Education
 - Ministry of Justice
 - Scottish Futures Trust / NHS / SEON





Establishing the framework – Phase 2





Moving benchmarking forward Interacting with users

- User-based data for reaching commercial buildings
- Increase sample sizes and coverage
- Up-to-date information

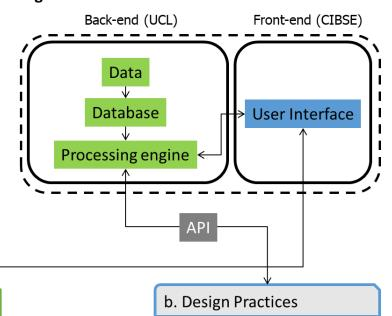
Phase 1 - Digitalisation of Benchmarking

Aim

 To digitise benchmarking by establishing a new framework

Objectives

- Develop a database and a processing engine
- · Develop a user interface
- Test the concept and functions of the tool



Phase 2 - User Interaction

a. Designers/Engineers/FM

Aim

 To explore and implement intelligent data gathering processes for providing reliable and relevant energy benchmarks in the long-term

Objectives

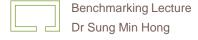
- Develop a database to store user data
- Extend capability of processing engine to incorporate and deal with new data
- Develop front-end capability

Aim

To enable industry experts access the tool/database for design purposes

Objectives

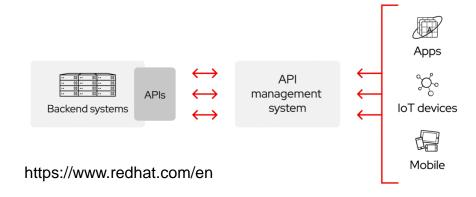
- Develop an API
- Liaise with DesignBuilder to test the concept

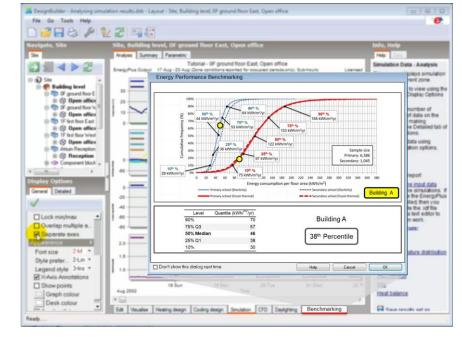




Moving benchmarking forward Interacting with users

- Create a link between the empirical data and digital engineering process
- Set / inform design targets
- Calibrate models based on actual energy use data







Moving benchmarking forward Interacting with users

Gamification for Data Sharing Research

- Improve understanding on opportunities and barriers
- Explore gamification concept
- Enhance data sharing across commercial sector through a reward scheme
- Recognise individuals







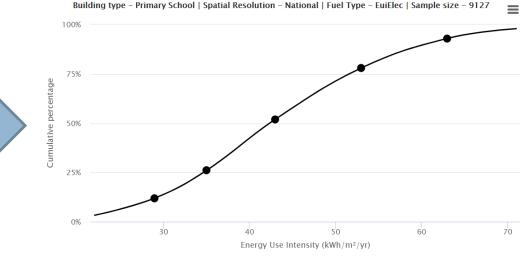


CIBSE Benchmarking Tool

Latest updates – replacing/updating CIBSE Guide F

Table 20.1 Fossil and electric building benchmarks — continued

Building type		Energy consumption ben / (kW·h·m ⁻²) per yea	
	Good practice		
	Fossil fuels	Electricity	
Entertainment: (continued)			
 social clubs 	140	60	
bingo clubs	440	190	
Education (further and higher)(3)[c]:			
 catering, bar/restaurant 	182	137	
 catering, fast food 	438	200	
 lecture room, arts 	100	67	
 lecture room, science 	110	113	
 library, air conditioned 	173	292	
 library, naturally ventilated 	115	46	
 residential, halls of residence 	240	85	
 residential, self catering/flats 	200	45	
 science laboratory 	110	155	
Education (schools)(4):			
primary	113	22	
secondary	108	25	
 secondary (with swimming pool) 	142	29	
Hospitals(5):			
 teaching and specialist 	339	86	
 acute and maternity 	422	74	
— cottage	443	55	
long stay	401	48	
Hotels ⁽⁶⁾ :			
— holiday	260	80	
— luxury	300	90	
— small	240	80	
Industrial buildings(7)[e][f]:			
— post-1995; ≤5000 m ²	96	_	
— post-1995; >5000 m ²	92	_	
— pre-1995; ≤5000 m²	107	_	
— pre-1995; >5000 m²	103	_	





CIBSE Benchmarking Tool

Latest updates – replacing/updating CIBSE Guide F

- Education (higher)
- Education (schools)
- Entertainment / Theatres
- Hospitals / General Acute Hospital, Teaching/Specialist Hospital
- Local Authority Buildings / Community centre, Residential care homes
- Offices / Central government offices, Local government office
- Primary Health Care Buildings / Health Centres and Clinics ...
- Public Buildings / Prisons, Library, Museum ...
- Sports and Recreation / Swimming pool



CIBSE Benchmarking Tool

Latest updates – domestic benchmarks

Select Benchmark

Domestic

--Building Type--

--Building Type--

Detached House (gas-heated)

Detached House (elec-heated)

Semi-Detached House (gas-heated)

Semi-Detached House (elec-heated)

End Terrace House (gas-heated)

End Terrace House (elec-heated)

Mid Terrace House (gas-heated)

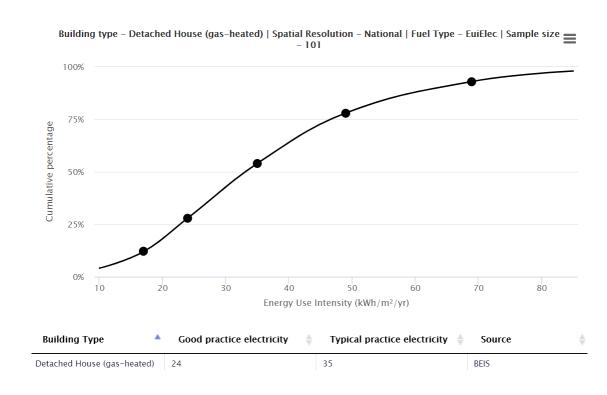
Mid Terrace House (elec-heated)

Bungalow (gas-heated)

Bungalow (elec-heated)

Flat (gas-heated)

Flat (elec-heated)





CIBSE Benchmarking Tool Get in touch with us

Please get in touch with me if:

- you have access to large datasets on energy performance of buildings or know someone who might be interested in sharing their data anonymously
- you are a part of an organisation (e.g. NHS, local authority) which might be interested in a bit of research in exchange for data
- You are interested in participating in a research project on gamification



Thank you

s.hong@ucl.ac.uk

