

## Mental Health Design MEP Considerations





# About us

#### Who we are

#### We are specialists in healthcare architecture

- 1. Established for 30 years
- 2. Developed from the Medical Architecture Research Unit
- Research and evaluation focus
- 4. Offices in London and Newcastle
- 5. Work in the UK, Europe, Africa, North America & Australia





#### Medical Architecture – Senior Leadership



Ruairi Reeves
Director

- 22 years of experience healthcare design
- Architects for Health Board Member



Bob Wills Director

- 32 years of experience as an Architect;
- 16 years in healthcare design
- Sustainability Lead



Lianne Knotts
Director

- 17 years of experience healthcare design
- Design in Mental Health Board Member



Paul Yeomans
Director

- 17 years of experience healthcare design
- Design in Mental Health Advisory Group

#### **Current Projects**

#### Scotland

HMP Glasgow MSU CAMHS, Ayrshire

·----- Canada

Unity Health Masterplan, Toronto
Prince Edward Island
Safehaven, Toronto

Midlands

North Hubs, Midlands Hatherton Centre, Stafford

Ireland

St Vincent's Hospital, Dublin

#### Dorset

Community Hub Portland Island Blandford Community Hospital, Dorset New Inpatient Building, Poole, Dorset Chine Ward Refurbishment, Poole, Dorset CAMHS Ward, Poole, Dorset Northumberland Berwick Hospital

Northgate Hospital MSU, Morpeth Ferndene, Prudhoe

Newcastle

RVI, Newcastle

Bamburgh Clinic, Newcastle

New Specialist Care Hospital, Newcastle

Shotley Bridge Community Hospital, Durham

**Bedford & Luton** 

CDC, Bedford
Community Hub, ESC, Bedford
Bedford Health Village
Community Hub, GHH, Bedford
CAMHS Ward, Luton

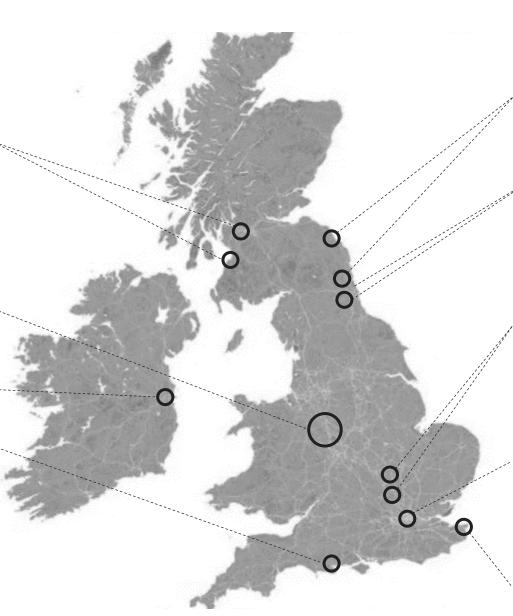
#### London

1105: Eye Clinic, Kingston Queen Square House, London Queen Mary Wing, London Neuro Rehab Ward, London Electrical Infrastructure Upgrade

Kent

Woodchurch, Margate

Key: Mental Health Acute/other






# Mental Health Design: Overview

## Evolving Model of Care: Setting

#### From Institution to Rehabilitation






Left: Devon Lunatic Asylum, 1845-1985 / Right: Springfield Hospital, South London, CF Moller / 4D Studio, 2022 (Ph 1: Medical Architecture)

## Evolving Model of Care: Setting

#### From Institution to Rehabilitation





Left: Bethlam Hospital, A Rake's Progress, William Hogarth, 1734/ Right: Vejle Psychiatric Hospital, Denmark, Arkitema Architects, 2017

### Impact of Design on Mental Health

60%
Reduction in incidents of violence NTW NHS FT

It doesn't feel like a hospital and is a wonderful place to work. NTW NHS FT

A beautiful healing building
Merseycare NHS FT

75%

Reduction in restrictive practise
BEH NHS Trust

55% Reduction in seclusion NTW NHS FT

A service user who never left the old building, is now engaging more, helping out and giving biscuits and at the weekend, he sat in the courtyard and shared in a BBQ sitting at a table with the others.

Surrey And Borders Partnership NHS FT

#### Mental Health Inpatient Services

#### Acuity

- Acute adult (>50%)\*
- Psychiatric Intensive Care
- Low secure forensic
- Medium secure forensic
- High secure forensic

#### Specialisms (15%)

- Autism + Learning Disabilities
- Perinatal mental health services

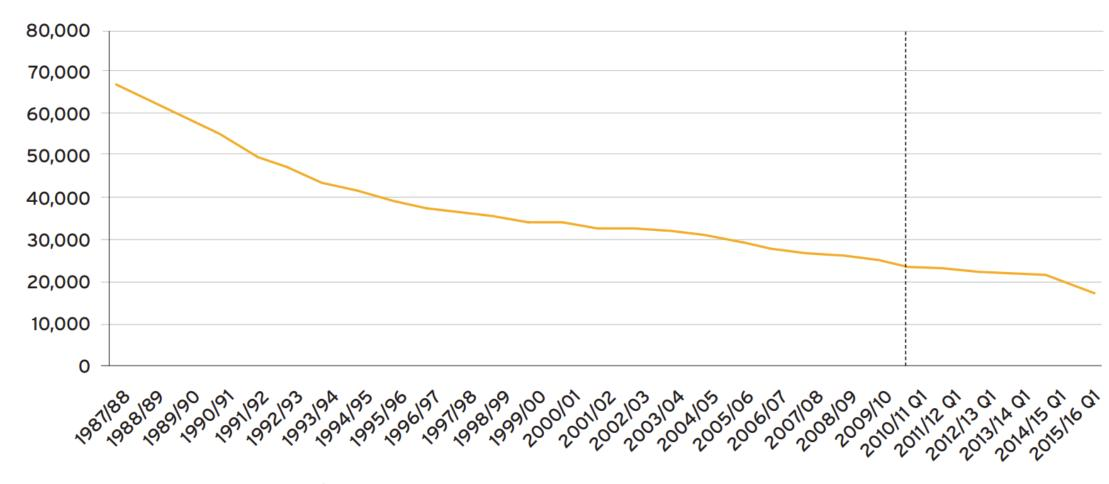
Child and Adolescent Mental Health (3%)

Older Adult (14%)

<sup>\*</sup> Mean length of stay 33days, NHS Benchmarking, c/o Improving acute psychiatric care for adults in England, Royal College of Psychiatrists 2016 % Admissions: Rapid review into data on mental health inpatient settings, DoH+SC, 2023

#### Mental Health Inpatient Sector

#### Number of beds available



Source: NHS England, c/o Improving acute psychiatric care for adults in England, Royal College of Psychiatrists 2016




# Compliance and Guidance


## Health Building Notes


20, N 


Review











#### Care Quality Commission's inspection regime

#### Safety

- adequate gender segregation
- ligature points removed
- declining number of nurses working in inpatient settings may be influencing the safety of care provided

Are they safe?	<b>Safe</b> : you are protected from abuse and avoidable harm.
Are they effective?	<b>Effective</b> : your care, treatment and support achieves good outcomes, helps you to maintain quality of life and is based on the best available evidence.
Are they caring?	<b>Caring</b> : staff involve and treat you with compassion, kindness, dignity and respect.
Are they responsive to people's needs?	<b>Responsive</b> : services are organised so that they meet your needs.
Are they well-led?	Well-led: the leadership, management and governance of the organisation make sure it's providing high-quality care that's based around your individual needs, that it encourages learning and innovation, and that it promotes an open and fair culture.

Source: Improving acute psychiatric care for adults in England, Royal College of Psychiatrists 2016

#### Further Guidance







# Functional Requirements

## Safety

#### Suicide

Ligature

Self-harm / Danger to others


- Weaponised environment
- Corridor dead-ends
- Barricading doors.






## Observation

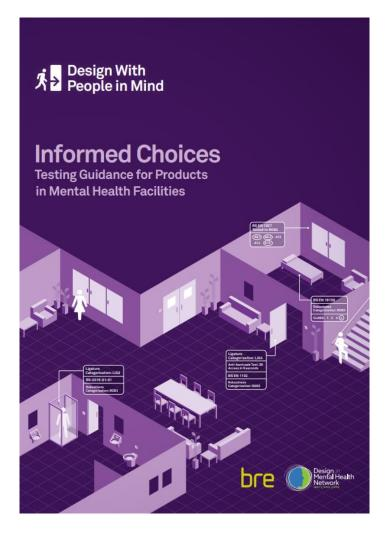




### Robustness and Testing







### Specialised Fixtures and Fittings





System

DVS High Security WC pan



Intastop Door Top Alarm



Powerlite Stronghold Anti-Ligature Wall & Ceiling Luminaire



Design Plan RDL Ceiling recessed round fitting



Safehinge Primera Integrated Override Lockset





Hoyles Press to Reset



Sdals Anti-ligature smoke detector

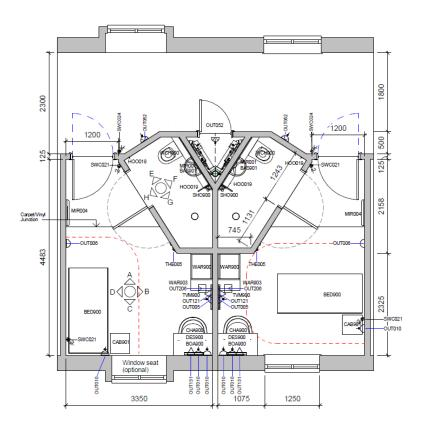
## Security

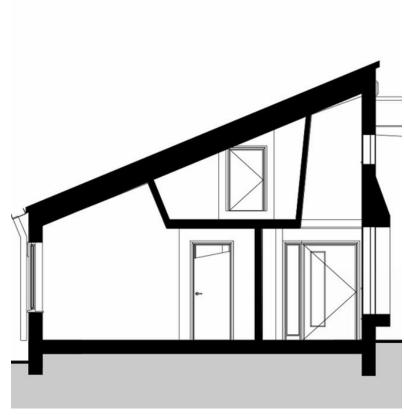
Integration



## Works efficiently + effectively

Discrete Access and Maintenance











# Creating a Therapeutic Environment

## Daylight







#### Views and connection to the outside





## Privacy and dignity




- 1. Shared central entrance, stairs and lift
- 2. Discrete entrance
- 3. Ward entrance and ward office
- 4. Ward support spaces

- Ward day space
   Bedroom
- 7. Ward courtyard
- 8. Central garden



## Feeling valued





## Calmness and Contemplation






## 8. Sensory stimulation










## Patient autonomy





# Opportunities for improving patient experience and reducing anxiety





Lighting that does more than illuminate?

Prestwick Hospital, ASD Lighting / Nobu Hotel, Make Architects

#### Acoustics

#### Providing Good Sound and Acoustics

#### Eliminating unwanted noise

- Alarms from doors being held open
- Fire alarms
- Slam of mag-locks

#### Reducing noise

- Background noise
- Creating white noise


#### Improving sound

Muffled speakers in TV









Heating challenges

Underfloor Heating / Radiant Ceiling panels, Broadmoor Hospital, Gilling Dodd and Oxford Architects / Radiant panels, Springfield Hospital, CF Moller Architects







## Thank you

@medicalarch
medicalarchitecture.com