

Society of Light and Lighting

Light & Sleep

Learn how light can effect our sleep, and suggestions on possible rectification.

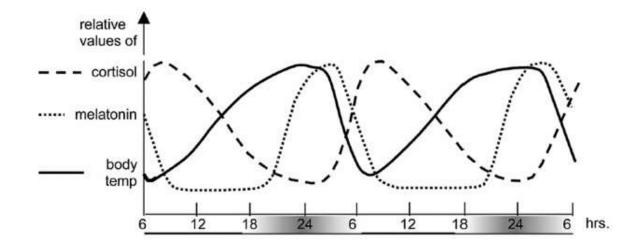
Light & Sleep

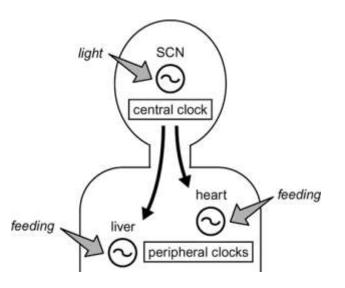
Peter Raynham (UCL) Roger Sexton (Stoane Lighting)

- 1. Context recap: the direct and indirect NIF effects of light
- 2. Light for NIF effects: metrics and recommendations
- 3. Current workspace lighting practice
- 4. How to improve workspace lighting: a discussion on general and task lighting options
- 5. Research into task lighting and NIF effects



Circadian System





From: 'Lighting for work: a review of visual and biological effect', Wout Van Bommel and Gerrit van den Beld. LR&T vol 36 (2004)

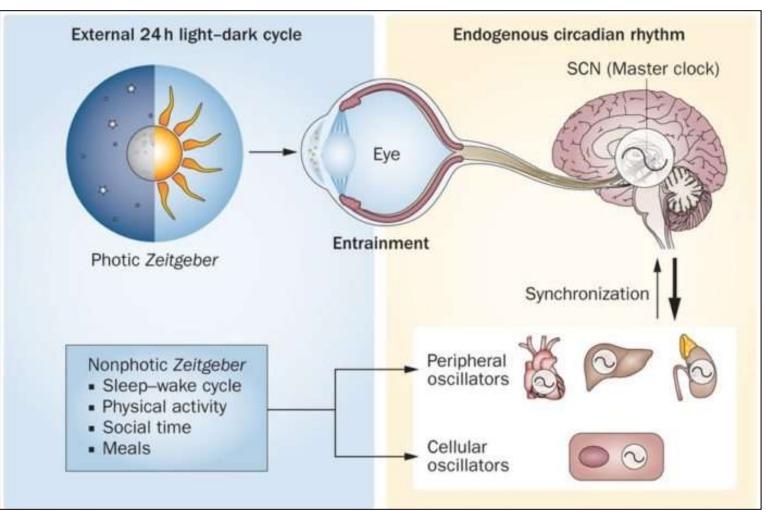
From 'Resetting Mechanism of Central and Peripheral Circadian Clocks in Mammals', Tsuyoshi Hirota and Yoshitaka Fukada. ZOOLOGICAL SCIENCE 21 (2004)

Having the right chemical cocktail inside us throughout the day not only defines our daily personality, but also the quality of our life, health and how we sleep. Getting this is right is a matter of survival.



Light and Entrainment

What cues synchronise / throw off our body clock. Most importantly: good light and bad light.








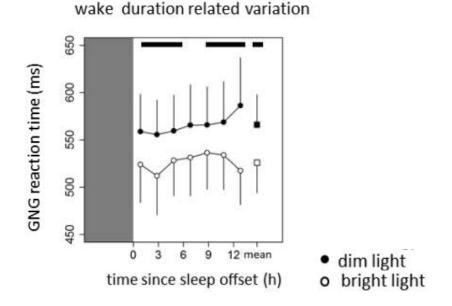
From: Clocking in: chronobiology in rheumatoid arthritis, 2015, Buttgereit et al

The Direct (Acute) Alerting Effect of Light

- The direct alerting effect of light refers to the immediate psychological and physiological response that a person experiences upon exposure to light.
- Neuroendocrine system
- Cognitive functions (neurobehavioural)



Psychomotor Vigilance Task test example

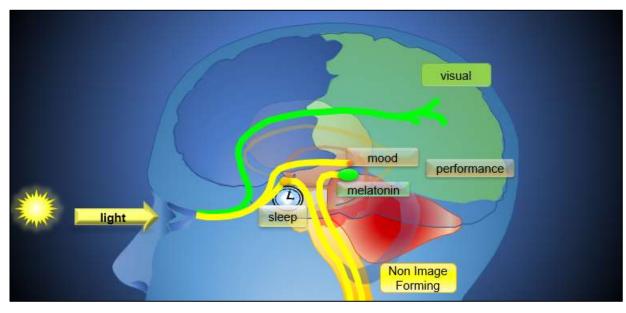


Forced desynchrony testing From: Light effects on circadian and homeostatic regulation: alertness increases independent of time awake, 2020, Lok et al

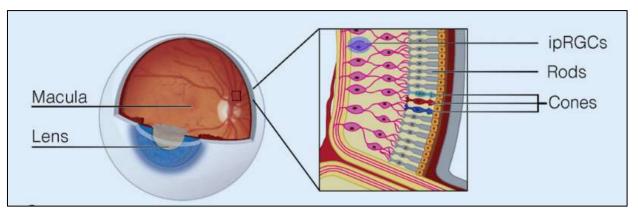


_iaht

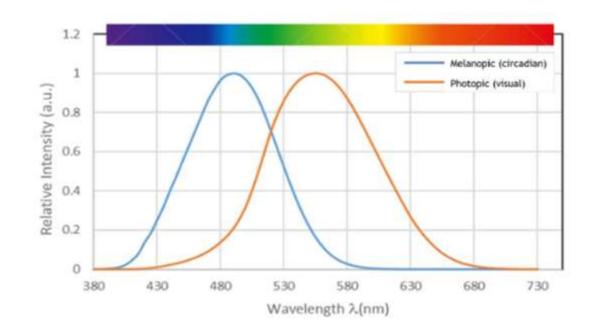
Light for NIF effects, 1 Neural Pathways



Graphic by Marijke Gordijn, Chrono@Work. Shown with permission.



From 'Effects of light on human circadian rhythms, sleep and mood', 2019, by Blume et al





Light for NIF effects, 2 The International Standard CIE S 026/E:2018 MELANOPIC EQUIVALENT DAYLIGHT ILLUMINANCE (m-EDI)

Chronobiologists give healthy lighting advice related to daylight.

How to think about outputs from electric light sources?

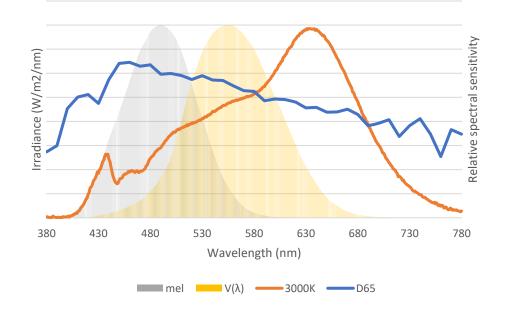
MELANOPIC EQUIVALENT DAYLIGHT ILLUMINANCE (m-EDI) represents the illuminance produced by radiation conforming to

standard daylight that provides an equal melanopic irradiance as a given electric light source.

BIOLOGICALLY speaking electric light sources should have as high a melanopic content as possible. Two other considerations:

- Psychological
- Energy consumption



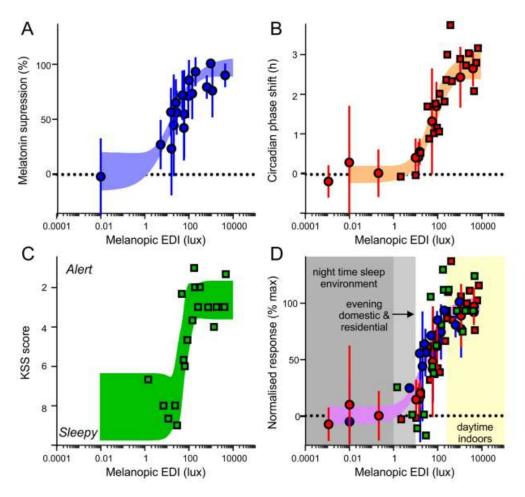




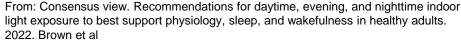


Light for NIF effects, 3

'CONSENSUS VIEW. Recommendations for daytime, evening, and nighttime indoor light exposure to best support physiology, sleep, and wakefulness in healthy adults' (Brown et al, 2022).'



- During the evening, starting at least three hours before bedtime: 10 m-EDI lux vertical, maximum
- The sleep environment should be as dark as possible: 1 m-EDI lux maximum





[•] Throughout the daytime: 250 m-EDI lux vertical, minimum

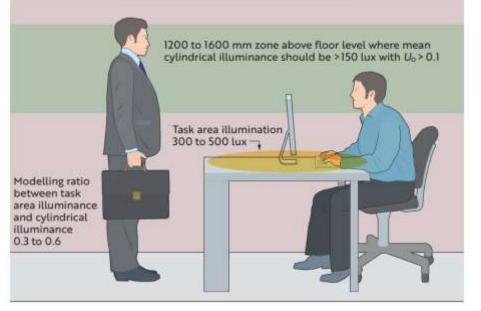
Light for NIF effects, 4 "Integrative Lighting" Example From The Well Standard

WELL v2, Q1-Q2 2023							💽 Imper	rial 🔇 中文 Sign i	n
🔅 Light									
Overview		REQUIREME	ENTS				💌 WELL Co	ore — Collapse All	
P L01 Light Exposure	0								
P L02 Visual Lighting Design	0	Part 1 Meet Light	ting For Day-Active People (Max: 3 Po	ints)					
³ L03 Circadian Lighting Design	0	For All Spa	r All Spaces Except Dwelling Units For Dwelling Units						
2 Pts L04 Electric Light Glare Control	0								
4 Pts L05 Daylight Design Strategies	0	For worksta	tions used during the daytime, electric ligh	ting is	used to achieve the followin	ig thresholds:			
2 Pts L06 Daylight Simulation	0		Ilowing light levels are achieved for at least ied spaces:	four	hours (beginning by noon at	the latest) at a height of 18 in above the work-plane for all	workstation	is in regularly	
1 Pt L07 Visual Balance	0	Tier	Threshold		Threshold for Projects with	h Enhanced Daylight	Points		
³ L08 Electric Light Quality		1	At least 150 EML [136 M-EDI(D65)]	OR	The project achieves at lea	st 120 EML [109 M-EDI(D65)] and L05 Part 1 or L06 Part 1	1		
³ Pts L09 Occupant Lighting Control	0	2	At least 275 EML [250 lux M-EDI(D65)] ¹¹	OR	The project achieves at leas	st 180 EML [163 M-EDI(D65)] and L05 Part 1 or L06 Part 1	3		
		b. The lig	ht levels are achieved on the vertical plane	at ey	e level to simulate the light e	ntering the eye of the occupant.			
		Verified by	Performance Test						ľ
		Note:							
		Refer to the	Performance Verification Guidebook for information	ition o	n sensor/testing requirements, re	equired testing duration and compliance calculations.			
		Reference	s					~	

1. Figueiro MG. Disruption of Circadian Rhythms by Light During Day and Night. Curr Sleep Med Reports. 2017;3(2):76-84. doi:10.1007/s40675-017-0069-0

Current office lighting – biological twilight

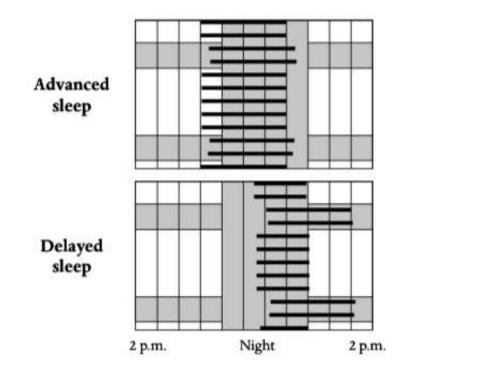




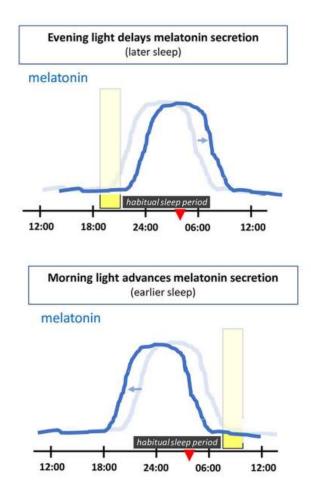
From SLL's Lighting Guide 7: Lighting for offices, 2023



Need to provide more light in work environment, 1



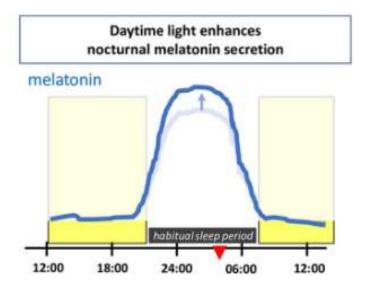
Advanced and Delayed Sleep Phase Disorder From: 'Life Time' by Russell Foster, 2022



From: The Lighting Environment, Its Metrology, and Nonvisual Responses, Luc J. M. Schlangen and Luke L. A. Price, 2021



Need to provide more light in work environment, 2



The Lighting Environment, Its Metrology, and Non-visual Responses, Luc J. M. Schlangen and Luke L. A. Price, 2021

The effects on nighttime sleep of extremes in daytime EDI levels were compared in a study by Geerdink et al.

Higher Equivalent Daylight Illumination levels led to:

- Earlier Dim Light Melatonin Onset
- Higher sleep efficiency
- Higher percentage Rapid Eye Movement sleep
- Higher accumulation rate of slow wave activity during sleep

'The influence of daytime light on nighttime sleep' Moniek Geerdink, Tom Woelders, Domien D.G.M. Beersma, Marijke C.M. Gordijn, 2017



Hard to do with general lighting systems...

Assumptions		
Horizontal Illuminance	500	lx
Ratio Vert/Hor	0.4	
m-DER	0.7	
UF (AxE/φ)	1	
Maintenance Factor	0.8	
Efficacy	115	lmw⁻¹
Results		
m-EDI	140	
Power Density	5.43	wm ⁻²

Using the typical light technical figures above for a design to 500lux horizontal on the working plane, to increase to 250m-EDI lux vertical would mean the capital and operational expense of increasing flux by 80%, and:


- Horizontal Illuminance to 900lux
- LPD to 9.77 W/m²

A comparison with **local task lighting**, assuming 6m2 per person and 13W per task light.

5.43 W/m² general + 13/6 W/m² task = 7.6 W/m² > 25% less.

As an example LPD threshold the Government Property Agency cites **4.5W/m²** for the Net Internal Area among its 'Supporting Targets'

(This guide sets standards for Sustainability and Net Zero for the Government Workplace Design Guide to be applied to all Government Estates buildings.)





Attention to source SPD

- 1. Melanopic content at least sufficient to meet NIF recommendations for healthy light physiological
- 2. The CCT the client wants psychological
- 3. Lowest possible energy consumption

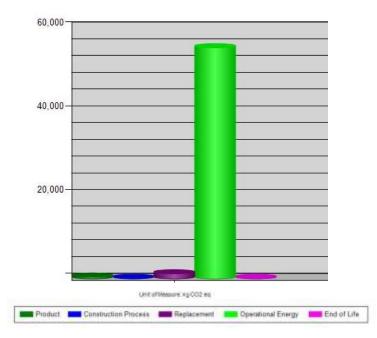
There will have to be trade-offs to find the best fit.

There should be no trade-off with 1.

Comparison of a colour appearance with CCT 3000K and 5000K, CRI equal




Comparison of a building's Global Warming Potential by life cycle stages (per m²)






Can localised lighting work?



Avoid unwanted light: consider task / ambient layers. From: BDP Ideas. The Lighting Circular Economy, 2022. https://www.bdp.com/globalassets/ideas/lighting-the-way-to-a-circular-economy/bdpideas-the-lighting-circular-economy.pdf?fr=sNGRINDQwMjA2MTU



- Comfortable for worker / coworkers?
- Any adaptation issues connected to ratio of task and general surround illumination?
- m-EDI lux recommendations can be obtained but static? Effect of varying:
 - Daylight?
 - Task in hand?
 - User mood / health?
- Visual intrusion on desk?

And most of all

• Will it have an impact?



Will it have an impact?

- 1. There is much evidence for nighttime light-induced alertness improvements but less research indicating the direct alerting effect of light during the day.
- 2. Research has mostly been carried out in laboratory conditions (isolating variables) and extreme light levels. What would be the outcome in a real world setting with:
 - a. Normal artificial light levels in normal workspaces
 - b. Varying distances from a window;
 - c. Varying participant age, sex and chronotypes;
 - d. Varying participant light-related experiences outside of the working day;
 - e. Varying participant all zeitgeber experiences,
 - f. Differing daytime practical tasks within and between participants rather than standardised alertness tests.
 - g. Progress of the seasons
 - h. Schedule? 100% office based or office / home hybrid? Time in office / time on site?



With all these variables is it possible to demonstrate a real impact?



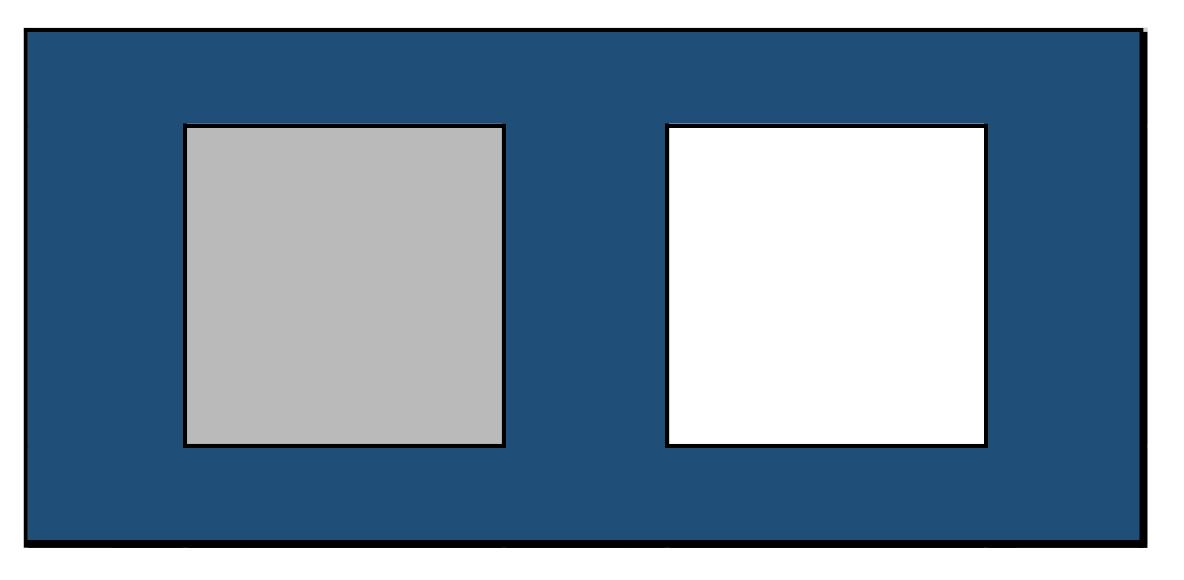
Designing the Experiment

- What is being assessed?
- What needs to be avoided?



Matching Perceptions

L





Limits on the Experiment

- Screen luminance limits
- Maximum ratio between test and control luminance
- Slow changes in luminance
- Common subject questions each day

Subjects should not know if they have Test or Control conditions

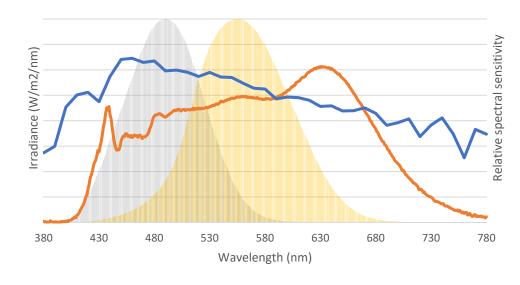


Task Light




Tile size: 25x30cm Height and tilt adjustable to suit participant

Control ~ 125 m-EDI lux Test ~ 250 m-EDI lux









Data Collection

- Previous night's sleep
- Sleepiness
- Mood
- Comments

Collected morning and afternoon

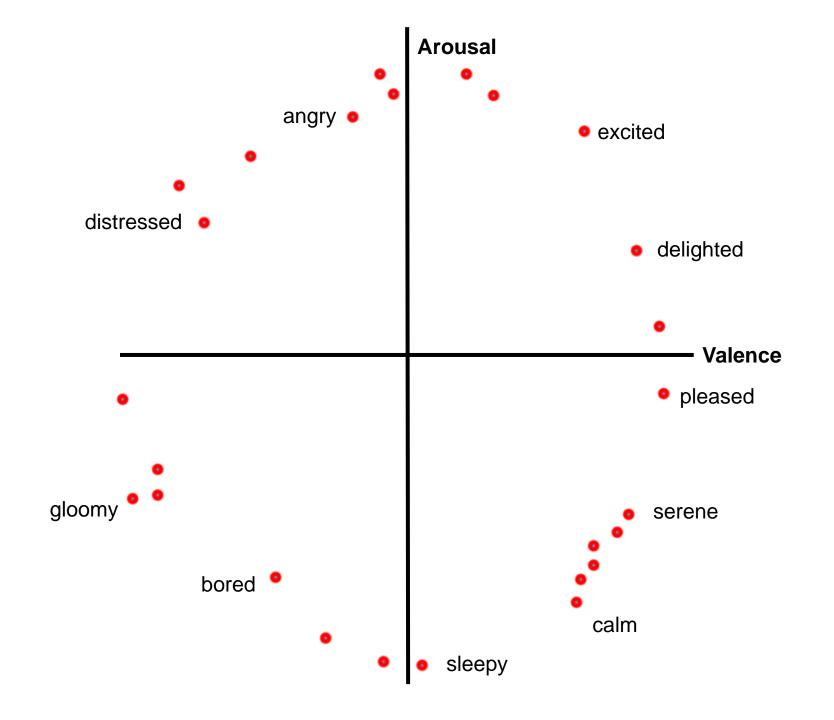
Data collected via web page following reminder email End of test feedback interview



Mood

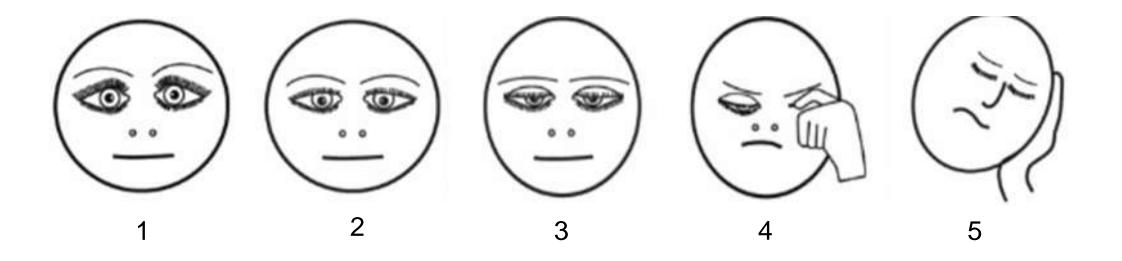
alarmed	calm	frustrated	sad
angry	content	gloomy	satisfied
annoyed	delighted	happy	serene
aroused	depressed	miserable	sleepy
astonished	distressed	pleased	tense
at ease	droopy	relaxed	tired
bored	excited		







Sleepiness



Karolinska Sleepiness Scale



Daily Test Routine

Initial switch on light is assigned to a particular scene and set itself slowly.

Questions					
Morning	Afternoon				
How did you sleep (comments)	Karolinska Sleepiness question				
Karolinska Sleepiness question	Mood Words				
Mood Words	How was the day (comments)				



Expected Results

- Relatively small change in stimulus
- Time in office only part of day

Daily use of light source should reveal if it is accepted Difference in mood a sleep assessment between Test and Control expected to be small



Data Cleaning – Mood Question

Word list checked for antonyms

Examples

at ease	alarmed
bored	aroused, astonished
calm	alarmed, aroused,
content	alarmed, angry, annoyed
delighted	alarmed, angry, annoyed
depressed	delighted,
distressed	at ease, calm, content, delighted
droopy	alarmed, aroused, astonished
excited	calm, sleepy
gloomy	delighted
happy	angry, annoyed, sleepy, tense
miserable	delighted
pleased	angry, annoyed, tense



Data Cleaning – Minimum Days +

- Requirement each subject to have a minimum 3 days under each lighting condition
- 1 subject was removed when it was noticed that they always used the same set of mood adjectives.

After all cleaning there were 491 records from 28 different subjects



Mood Results - Calculation

Word	Valence	Activation	Word	Valence	Activation
alarmed	-0.08	0.92	excited	0.60	0.74
angry	-0.17	0.78	frustrated	-0.65	0.44
annoyed	-0.50	0.65	gloomy	-0.89	-0.46
aroused	0.21	0.92	happy	0.84	0.10
astonished	0.30	0.85	miserable	-0.92	-0.13
at ease	0.63	-0.61	pleased	0.86	-0.11
bored	-0.42	-0.71	relaxed	0.58	-0.72
calm	0.57	-0.79	sad	-0.81	-0.36
content	0.71	-0.57	satisfied	0.63	-0.67
delighted	0.77	0.35	serene	0.74	-0.51
depressed	-0.81	-0.44	sleepy	0.06	-1.00
distressed	-0.74	0.56	tense	-0.03	0.86
droopy	-0.25	-0.91	tired	-0.06	-0.98

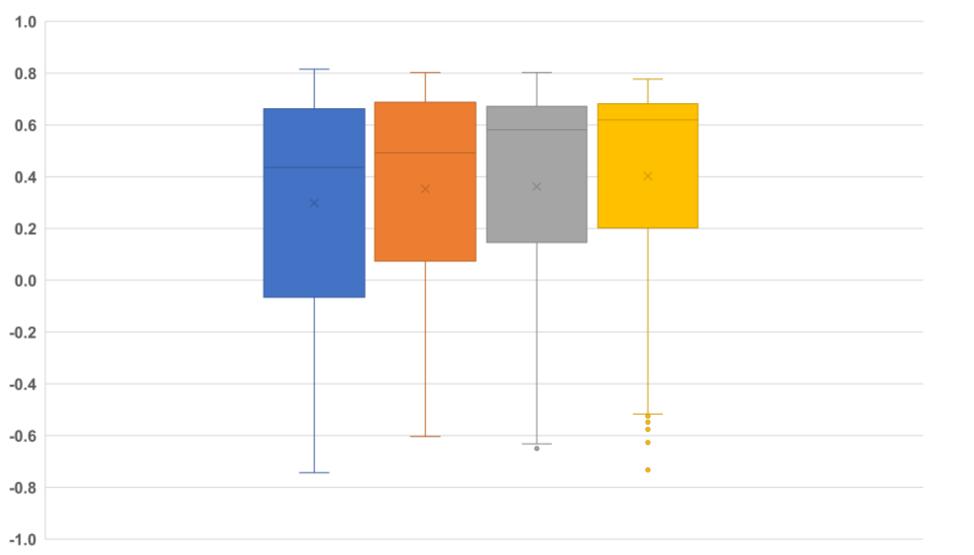
Example	
relaxed, content, calm	

calm Average	0.57 0.62	-0.79 - 0.69
	0.57	0.70
content	0.71	-0.57
relaxed	0.58	-0.72



Valence

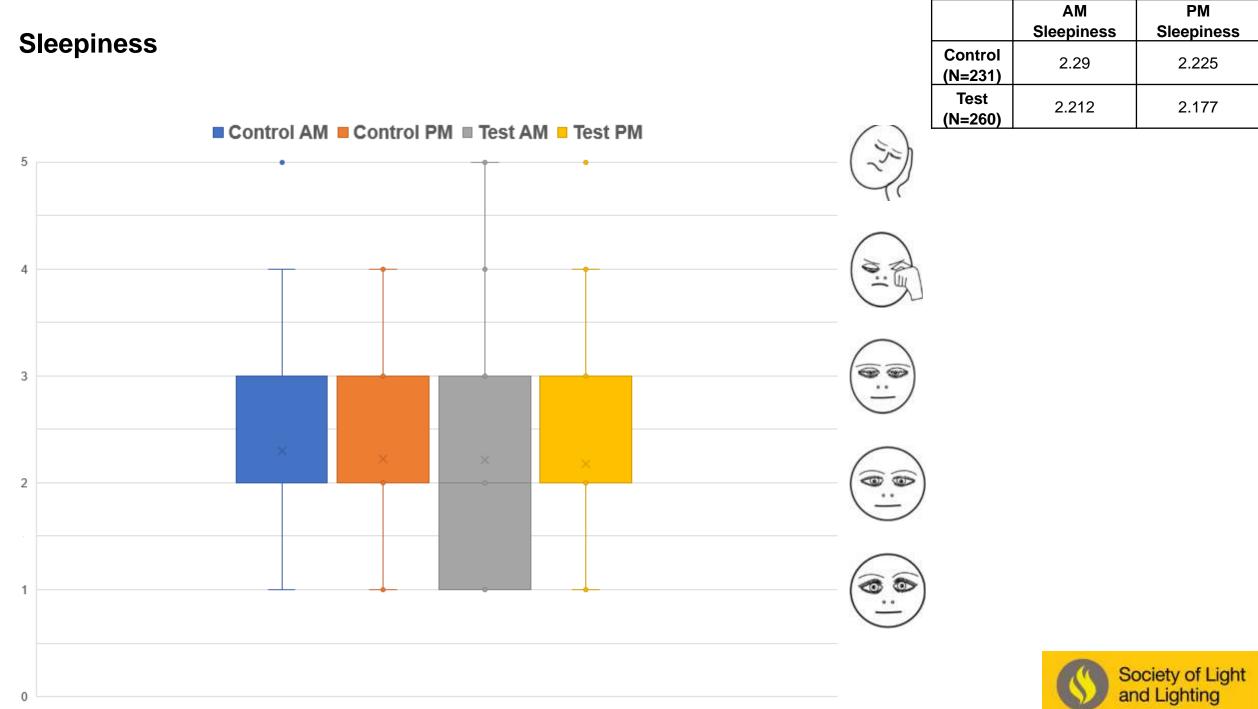
	AM Valence	PM Valence
Control (N=231)	0.30	0.35
Test (N=260)	0.36	0.41



Control AM Control PM Test AM Test PM



Arousal			AM Arousal	PM Arousal
Alvusai		Control (N=231)	-0.42	-0.39
	Control AM Control PM Test AM Cost PM	Test (N=260)	-0.42	-0.45
1.0				
0.8	• •			
0.6				
0.4				
0.2				
0.0				
-0.2				
-0.4				
-0.6				
-0.8				
-1.0				
	1		(S) ar	ociety of Light nd Lighting

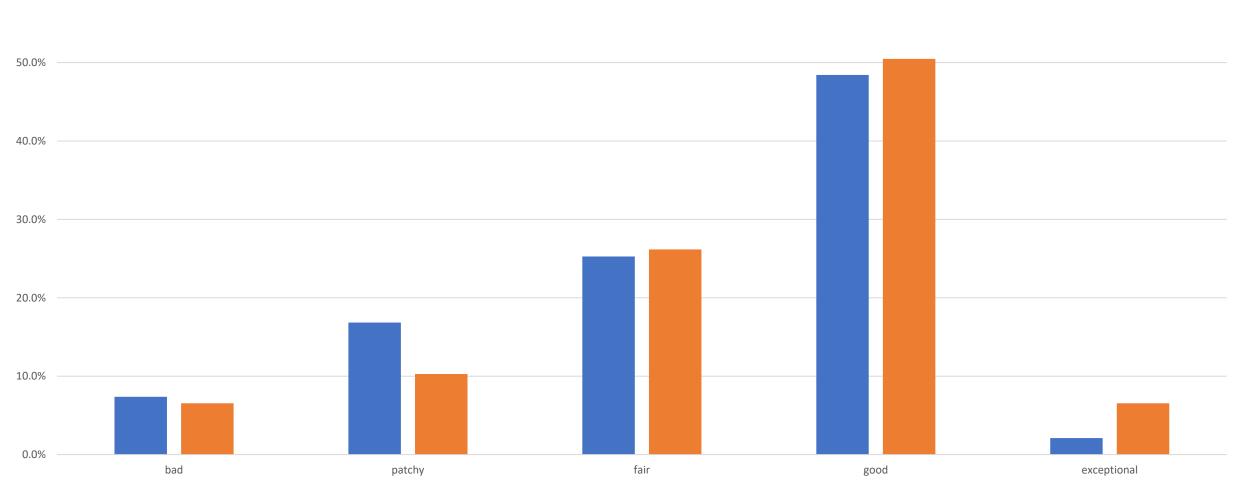


Scene and Next Night's Sleep

60.0%

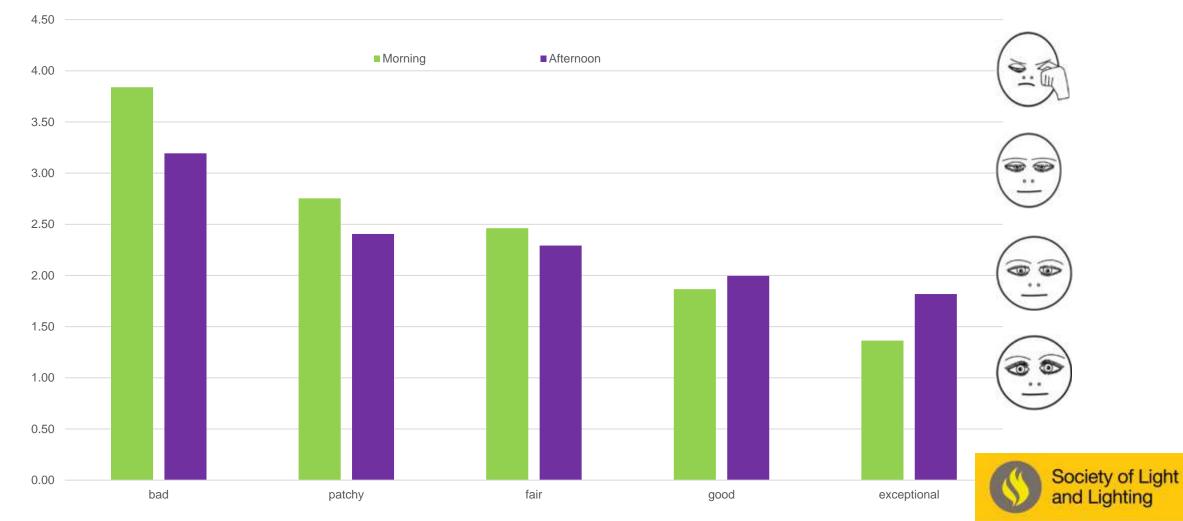
Previous Day	Number	bad	patchy	fair	good	exceptional
Control	95	7.4%	16.8%	25.3%	48.4%	2.1%
Test	107	6.5%	10.3%	26.2%	50.5%	6.5%

Sleep Following Previous Day's Scene



Impact of Previous Night's Sleep on Sleepiness

Reported sleep	bad	patchy	fair	good	exceptional
Ν	31	69	130	239	22
Morning Sleepiness	3.84	2.75	2.46	1.87	1.36
Afternoon Sleepiness	3.19	2.41	2.29	2.00	1.82



Results – Diary Comments

Positive

- Comfortable (16 comments from 15 subjects)
- Felt more alert (11 comments from 10 subjects)
- Improved mood (9 comments from 9 subjects)

Negative

• Irritating/Lack of control/too bright (14 from 13) subjects



Results – Post Study Interview

Positive

- About the light (30 comments from 23 participants)
- Alertness (24 comments from 22 subjects)

Negative

- About the light (9 from 9) subjects
- Alertness (0)

Note: most of the negative comments about the light would be resolved if the users could adjust the light



Results – Post Study Interview – Sleep

20 participants commented on sleep

- Positive effect 10
- Negative effect 0
- No noticeable effect 10



Conclusion

- Most subjects found the additional light acceptable and a majority found benefits from its use.
- The were some negative comments but most of these would be resolved if the subjects could control the light
- Results tend to show that the use of the light improve valence and sleep the following night and reduced sleepiness during the day.
 - However due to the number of competing variables the size of the impact is small
- 10 subjects reported improved sleep during the trial.



Questions?

